How to:

Your 2016 School Year Vision Board

Make piles of words and images you find that connect to your goals for the school year. Stay positive as you look through magazines. Focus on goals and solutions!

- **2.** Print and fill out the Vision Board printables.
- Create a mock-up by placing images and printables on your boardwithout gluing them down. Eliminate items that no longer fit into your vision for the school year.
- **4.** When you're ready, start gluing items down. Consider leaving space for a picture of you, your class, or school in the center.
- **5.** Take a picture of your board and share it with us on Facebook or Twitter!

Materials Needed















Printables from Achieve the Core link here

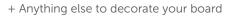


Magazines and newspapers

Scissors

Coloring and writing supplies

Glue, tape, or pins




This year I will

Create	Start
Invest	Voice
Learn	Advocate
Grow	Build

ACHIEVE THE CORE

I will overcome	I will achieve	

My 2016 School Year



66

Before anything else, preparation is the key to success.

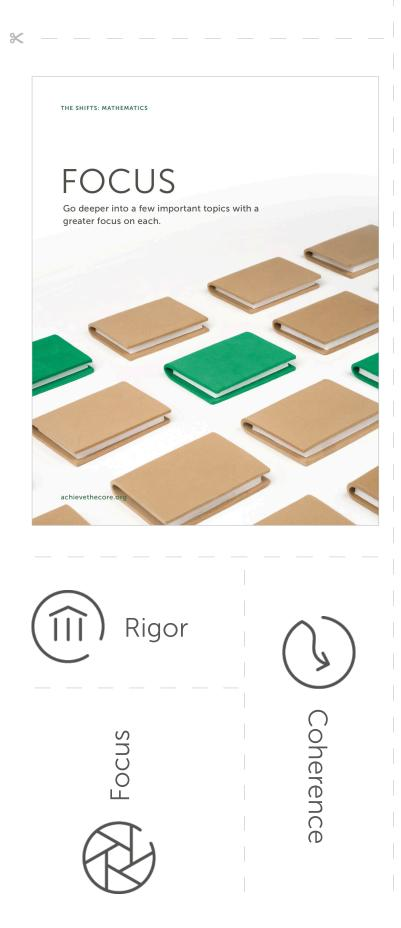
??

- Alexander Graham Bell

	Classroom	
Teacher learning goals	wish list	



Shifts in Mathematics



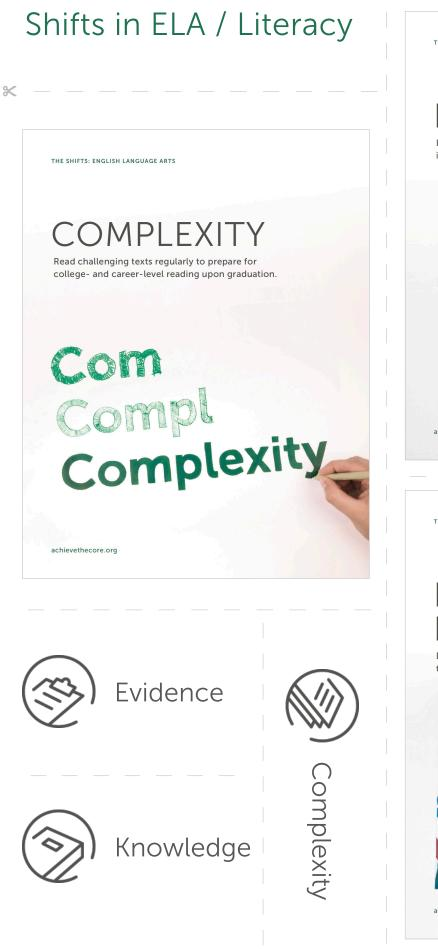
THE SHIFTS: MATHEMATICS

<section-header>

THE SHIFTS: MATHEMATICS

RIGOR Balance conceptual understanding, skills and procedures, and real-world application.





THE SHIFTS: ENGLISH LANGUAGE ARTS

EVIDENCE

Read closely and use evidence from texts to inform, argue, and analyze.



THE SHIFTS: ENGLISH LANGUAGE ARTS

BUILDING KNOWLEDGE

Develop a breadth of understanding across topics through content-rich fiction and nonfiction.

